

Brilliant Creations Beginner Laptop™



Dear Parent,

At VTech®, we know that in order to effectively reach kids, today's learning tools have to be plugged into the fast-paced world around them. That's why we created the Grade School Learning Series – an engaging set of stylized, interactive computers specially designed to get grade-school kids up to speed with their fast-paced, techsavvy world.

Every product in the **Grade School Learning Series** covers a wide range of school basics – math, language, social studies, science, and even an intro to basic Spanish. Activities are presented in a fast-paced, arcade-game style that kids will recognize and enjoy. Each learning machine is loaded with hi-tech features such as word processors, electronic address books – tools that go hand-in-hand with the way kids learn, play and use information.

With the **Grade School Learning Series**, kids can access a way to learn that closely matches the way they already live and play. We thank you for trusting **VTech®** with the important job of helping your child learn and succeed. We hope to help your child discover that "It's Cool to Be Smart!"

sincerely,

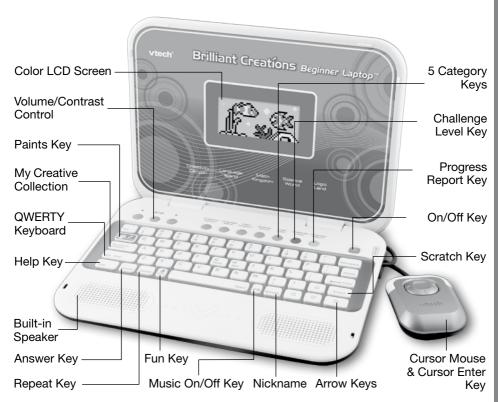
Your friends at VTech®

To learn more about the **Grade School Learning Series**™ and other **VTech®** toys, visit www.vtechkids.com

INTRODUCTION

Thank you for purchasing the VTech® Brilliant Creations Beginner Laptop™.

The **Brilliant Creations Beginner Laptop™** is a high-tech laptop that is filled with amazing activities! It features a bright, LCD color screen and focuses on stimulating and expanding your imagination and creativity. There are 80 activities that cover letters, phonics, syllables, vocabulary, math, science, art, logic and more! Explore and learn together with Perry the Penguin and his friends! Are you ready? Let's go!



INCLUDED IN THIS PACKAGE

- VTech[®] Brilliant Creations Beginner Laptop[™] console and cursor mouse
- VTech[®] Brilliant Creations Beginner Laptop™ instruction manual

WARNING: All packing materials such as tape, plastic sheets, wire ties and tags are not part of this toy and should be discarded for your child's safety

ATTENTION: Pour la sécurité de votre enfant, débarrassez-vous de tous les produits d'emballage tels que rubans adhésifs, feuilles de plastique, attaches et étiquettes. Ils ne font pas partie du jouet.

NOTE: Please keep the user's manual as it contains important information.



Unlock the packaging locks:

- 1. Rotate the packaging locks 90 degrees counterclockwise
- 2. Pull out the packaging lock

Demo strip removal:

When the product is taken out of the packaging, please remove the demo strip from the unit to activate normal play mode.

GETTING STARTED POWER SOURCE

The VTech® Brilliant Creations Beginner Laptop™ operates on 4 "AA" sized batteries (AM-3/LR6) or a VTech® 7.5V 400mA or 9V 300mA (sold separately). The "AA" sized batteries included in the unit are for demo purposes only and are not long-life batteries.

If you are using a power supply adaptor, please remember to empty the battery slot first. Before playing, please make sure the plastic strip is removed from the bottom of the unit.

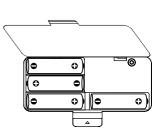
BATTERY INSTALLATION

NOTE: For best performance, remove all factory-installed batteries and use new, alkaline batteries.

- 1. Make sure the unit is turned OFF.
- 2. Locate the battery cover on the bottom of the unit and open it.
- 3. Insert 4 "AA" sized batteries as illustrated.
- 4. Close the battery cover.



- The use of new alkaline batteries is recommended for maximum performance.
- Non-rechargeable batteries are not to be recharged.
- Rechargeable batteries are to be removed from the toy before being charged (if removable).
- Rechargeable batteries are only to be charged under adult supervision (if removable).
- Do not mix old and new batteries.
- Do not mix batteries of different types: alkaline, standard (carbon-zinc) or rechargeable (nickel-cadmium).



- Only batteries of the same or equivalent type as recommended are to be used.
- Batteries are to be inserted with the correct polarity.
- Exhausted batteries are to be removed from the toy.
- The supply terminals are not to be short-circuited.
- The toy is not to be connected to more than the recommended number of power supplies.
- Do not dispose of batteries in fire.

WE DO NOT RECOMMEND THE USE OF RECHARGEABLE BATTERIES.

AC/DC ADAPTOR 🛱

Use a **VTech**® adaptor or any other standard adaptor that complies with EN61558 DC 7.5V 400mA \oplus \ominus or 9V 300mA \oplus \ominus center-positive adaptor.

CONNECTING THE ADAPTOR

- 1. Make sure the unit is OFF.
- 2. Locate the adaptor jack on the left side of the unit.
- 3. Insert the adaptor plug into the unit's adaptor jack.
- 4. Plug the adaptor into a wall outlet.
- 5. Turn the unit ON.

NOTE: When the toy is not going to be in use for an extended period of time, unplug the adaptor.

ADAPTOR NOTICE

- The toy is not intended for use by children under 3 years old.
- Only use the recommended adaptor with the toy.
- The adaptor is not a toy.
- Never clean a plugged-in toy with liquid.
- Never use more than 1 adaptor.
- Do not leave toy or adaptor plugged in for extended periods of time.

NOTICE TO PARENTS

Regularly examine the adaptor, checking for damage to the cord, plug, transformer or other parts. Do not use the adaptor if there is any damage to it.

USING THE MOUSE

Press the cursor key to select an activity from the activity menu or to answer questions in individual activities.

Press the Cursor Enter key to confirm.

PRODUCT FEATURES

NICKNAME FEATURE

You can enter your name when you first turn the laptop on. You can change the name any time by pressing the Nickname key.

AUTO-LEVELING FEATURE

In most activities, after entering 3 continuous rounds of correct answers and getting 80-100 points each round, it will auto-level up to the next level of difficulty.

MY CREATIVIE COLLECTION

You can press the **My Creative Collection** key to review your creative creations in the following activities:

A01	Picture Painter
A02	My Aquarium
A03	Theatre night
A04	Magic Garden
A05	Crazy Animals
A06	Crazy Creatures
A07	Crazy Dinosaurs

PROGRESS REPORT

Pressing the Progress Report key will show you how many games you've explored in each category.

SCREEN SAVER

The screensaver animation will automatically display after 80 seconds of no input in most activities.

FUN TIME MODE

Enjoy a fun cartoon animation by pressing the Fun key at any time after the opening animation!

TURNING THE UNIT ON AND OFF

Pressing will turn the unit **ON**. Pressing again will turn the unit **OFF**.

ACTIVITY SELECTION:

When the unit is turned on, you will see a short opening animation before entering the Category Menu. Here, the categories will cycle through automatically. You can choose a category in one of these ways:

- 1) Press the Enter key when you see a category you like.
- 2) Use your cursor mouse or the Arrow keys to cycle through the categories and press the Enter key to confirm.
- 3) Press the Category key directly.
 - After that, the activities in that chosen category will cycle through automatically. You can choose an activity in one of these ways:
- 1) Press the Enter key when you see an activity you like.
- Use your cursor mouse or the Arrow keys to cycle through the activities and press the Enter key to confirm.

LEVEL SELECTION

Pressing the Challenge Level key will pop up a level menu selection screen. There are 3 difficulty levels to choose from:

Beginner;
 Explorer;
 Expert

ANSWER

In most activities, the answer will be provided after a certain number of tries or when you press the ANSWER key for help.

AUTOMATIC POWER OFF

To save power, Brilliant Creations Beginner Laptop™ automatically shuts down if it

does not receive any input after several minutes. Press the button to wake your unit. We recommend that you turn off the unit when you've finished playing. Remove the batteries and unplug the adaptor if your **Brilliant Creations Beginner Laptop™** will not be used for an extended period of time.

VOLUME AND CONTRAST CONTROL

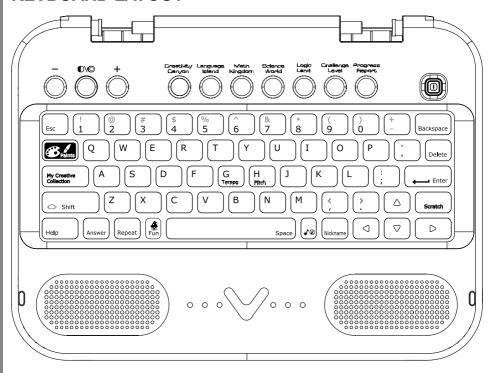
To adjust the volume, press and a pop-up screen will appear. Use the cursor mouse or the arrow keys to move the cursor bar to the right for higher volume and to the left for lower volume.

0\0

Press () again to adjust the screen contrast by the same method.

There are 5 levels of volume and contrast for you to choose from.

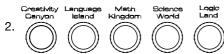
KEYBOARD LAYOUT



Your **VTech® Brilliant Creations Beginner Laptop™** has a full QWERTY keyboard. You will also find the following function keys.

FUNCTION KEYS:

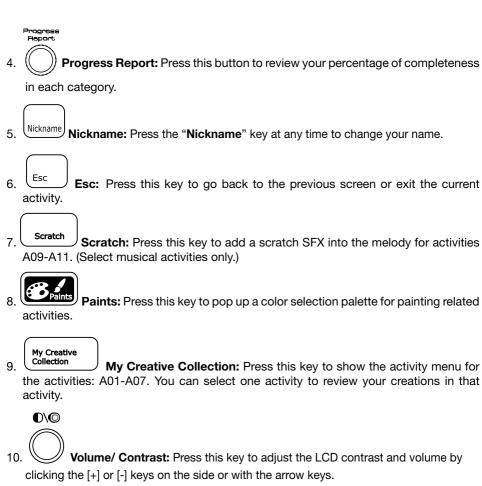
1. On/Off: Press this button to turn the unit on or off.



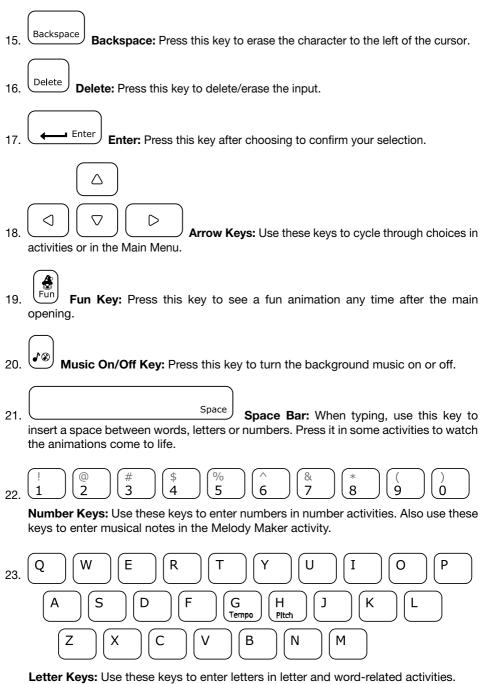
5 Category Buttons: Press one of the above buttons to jump to the sub activity menu of the chosen category.

Challenge

3. Challenge Level: Press this key to select an activity's level of difficulty.



- Shift **Shift:** Press this key together with a letter key to capitalize the letter. You can also use this key to access the alternate letters/symbols or functions of some keys.
- Help **Help:** Press this key to provide special help or repeat instruction.
- Answer 13. **Answer:** Press this key to see the correct answer to a question in most activities. You will not receive points if this key is pressed.
- Repeat **Repeat:** Press this key to repeat a question or an instruction.



- 24. Tempo Key: Press this key to change the melody tempo in music-related activities.
- 25. Pitch Key: Press this key to change the melody pitch in music-related activities.

ACTIVITIES

Your VTech® Bright Creations Beginner Laptop™ includes a total of 80 activities.

Index	Activity Name	Category
A01	Picture Painter	
A02	My Aquarium	
A03	Theatre night	
A04	Magic Garden	
A05	Crazy Animals	
A06	Crazy Creatures	Creativity
A07	Crazy Dinosaurs	Creativity Canyon
A08	Melody Maker	
A09	Concert Night	
A10	Animal Concert	
A11	Music DJ	
A12	Dance Fun	
A13	Letter Bubbles	
A14	Sound Surprise	
A15	Sailing Letters	
A16	Word Beginner	
A17	Word Explorer	
A18	Word Expert	Language Island
A19	Sound Ships Beginner	Island
A20	Sound Ships Explorer	
A21	Sound Ships Expert	
A22	Penguin Party	
A23	Vowel Voyage	
A24	Word Igloo	

A25	Hatch Match Beginner	
A26	Hatch Match Explorer	
A27	Hatch Match Expert	
A28	Rhyming Party	
A29	Ship Trip Beginner	
A30	Ship Trip Explorer	
A31	Ship Trip Expert	Language
A32	Syllable Beginner	Island
A33	Syllable Explorer	
A34	Syllable Expert	
A35	Syllable Ship Beginner	
A36	Syllable Ship Explorer	
A37	Syllable Ship Expert	
A38	Count the Amount	
A39	Fishin' Addition	
A40	Icy Shapes	
A41	Shape Caper Beginner	
A42	Shape Caper Explorer	
A43	Shape Caper Expert	
A44	Time Explorer	
A45	Ticktock Time	Math
A46	Number Sled Beginner	Kingdom
A47	Number Sled Explorer	
A48	Number Sled Expert	
A49	Size Sled	
A50	Taller Sled	
A51	Shorter Sled	
A52	Math Mania Beginner	
A53	Math Mania Explorer	
A54	Math Mania Expert	
A55	Nature Sounds	
A56	Animal Discovery	Science
A57	Mystery Sound Beginner	World
A58	Mystery Sound Explorer	
A59	Mystery Sound Expert	

A60	Animal Detective Beginner	
A61	Animal Detective Explorer	Science World
A62	Animal Detective Expert	
A63	Penguin Parade Beginner	
A64	Penguin Parade Explorer	
A65	Penguin Parade Expert	
A66	Penguin Pose Beginner	
A67	Penguin Pose Explorer	
A68	Penguin Pose Expert	
A69	Fishing Fun Beginner	
A70	Fishing Fun Explorer	Logic Land
A71	Fishing Fun Expert	Logic Lana
A72	Color Caper Beginner	
A73	Color Caper Explorer	
A74	Color Caper Expert	
A75	Sea Invader Beginner	
A76	Sea Invader Explorer	
A77	Sea Invader Expert	
A78	Snow Maze Beginner	
A79	Snow Maze Explorer	
A80	Snow Maze Expert	

Creativity Canyon

A01. Picture Painter

Do you want to be a painter? Choose a picture and color it by using the Paints key. Press the Space bar to watch your painting come to life!

A02. My Aquarium

It's your very own aquarium! Decorate your aquarium with different fish and funny objects! After that, it's time to feed your fish! Wow, that's the coolest aquarium I've ever seen!

A03. Theatre Night

It's time for you to create your very own mini play! Pick your actor, stage and scene and then color them. When you're finished, press the Spacebar to play and enjoy the show!

Bravo! Encore, encore!

A04. Magic Garden

This garden is full of magical surprises. Choose a baby plant, feed and water it and watch it grow. Then you'll see a magical surprise!

A05 Crazy Animals

Funny time! Let's create some fantasy animals that you've never seen! Select different parts to form a special animal. You can also dress it up with anything you like. Wow, what a crazy animal!

A06 Crazy Creatures

Funny time! Let's create some fantasy sea creatures that you've never seen! Select different parts to form a special sea creature. You can also dress it up with anything you like. Wow, what a crazy sea creature!

A07 Crazy Dinosaurs

Funny time! Let's create some fantasy dinosaurs that you've never seen! Select different parts to form a special dinosaur. You can also dress it up with anything you like. Wow, what a crazy dinosaur!

A08. Melody Maker

Let's create your very own melodies by pressing the number keys then watch the penguin dance on the ice blocks!

A09. Concert Night

Welcome to the penguin's concert! Select a song, then choose an instrument and watch the penguin's funny performance! You can also change the penguin's dancing speed by using the Up or Down arrow keys to slide the tempo. You can also press the Scratch key to jam some cool sounds into the melody.

Cool Concert!

Melody List:

- 1. She'll Be Coming 'round the Mountain
- 2. Oh My Darling, Clementine
- 3. Turkish March
- 4. The Entertainer
- 5. William Tell Overture
- 6. Can Can
- 7. Spring Song Mendelssohn
- 8. Pop Goes the Weasel
- 9. Badinerie Bach

A10. Animal Concert

Let's go see an animal concert! After selecting a song, choose an animal you like to enjoy its singing as well as its dancing! You can also press the Scratch key to jam some cool sounds into the melody. How funny!

11. Music DJ

It's fun to be a music DJ! Use the Arrow keys to adjust the tempo and pitch of the melody. You can also press the Scratch key to jam some cool sounds into the melody.

You're a rockin' DJ!

A12. Dance Fun

Dancing time! Let's create a funky new dance style for the penguin! Use your Arrow keys and Enter or mouse to select the dance moves and press the Space bar to watch the Penguin dance! Cool!

LANGUAGE ISLAND

A13. Letter Bubbles

Do you like blowing and catching bubbles? Look, the penguin is blowing so many colorful letter bubbles! Press the letters on the keyboard to catch the letter bubbles shown on the LCD and learn their sounds.

A14. Sound Surprise

Wow, the penguin gets a gift! Can you help him guess what it is? Listen to the sound and press a letter to find the answer!

Wow, you got it!

A15. Sailing Letters

Want to be a letter detective? Help the penguin to identify the letters on the ships passing by and find the small letter to match the capital letter given at the beginning.

A16. Word Beginner

Hi beginners! Let's explore the new snow village with the penguin and find out what surprise awaits us in each igloo! Choose a word and learn the beginning sound of the word and the word itself. Once you've collected all the items there is a celebration in the new snow village! Enjoy it!

A17. Word Explorer

Hi explorers! Let's explore the new snow village with the penguin and find out what surprise awaits us in each igloo! Choose a word and learn the beginning sound of the word and the word itself. Once you've collected all the items there is a celebration in the new snow village! Enjoy it!

A18. Word Expert

Hi experts! Let's explore the new snow village with the penguin and find out what surprise awaits us in each igloo! Choose a word and learn the beginning sound of the word and the word itself. Once you've collected all the items there is a celebration in the new snow village! Enjoy it!

A19. Sound Ships Beginner

Hi beginners, look at the sailing ships passing by! Can you help the penguin identify each ship that is coming to the village and find the word that begins with the given sound? Wow, that's so cool!

A20. Sound Ships Explorer

Sailing time, explorers! Can you help the penguin identify each ship that is coming to the village and find the word that begins with the given sound?

Yeah, you got it!

A21. Sound Ships Expert

Welcome, experts! Can you help the penguin identify each ship that is coming to the village and find the word that begins with the given sound?

You did great!

A22. Penguin Party

Let's explore the new snow village with the penguin and find out what surprise awaits us in each igloo! Choose a word and learn the vowel sound that the word contains and the word itself. Once you've collected all the items there is a celebration in the new snow village! Enjoy it!

A23. Vowel Voyage

Hello kids! Can you help the penguin identify each ship that is coming to the village and find the word that ends with the given vowel sound? Hurray!

A24. Word Igloo

Let's explore the new snow village with the penguin and find out what surprise awaits us in each igloo! Choose a word and learn its sounds and the word itself. Once you've collected all the items there is a celebration in the new snow village! Enjoy it!

A25. Hatch Match Beginner

It's for you, beginners! Listen to the two sounds carefully and find out the word made by the sound you heard. Wow, the penguins are hatching!

A26. Hatch Match Explorer

Hi explorers! Listen to the two sounds carefully and find out the word made by the sound you heard. Wow, the penguins are hatching!

A27. Hatch Match Expert

Hi experts! Listen to the two sounds carefully and find out the word made by the sound you heard. Wow, the penguins are hatching!

A28. Rhyming Party

Welcome to our Rhyming Party in the snow village! The penguin is a hospitable host who takes you to visit the lovely igloos one by one. Choose a word and learn its rhyming words. Enjoy your time!

A29. Ship Trip Beginner

Hi beginners, look at the sailing ships passing by! Can you help the penguin identify each ship that is coming to the village and find the word that rhymes with the given word?

Yeah, you got it!

A30. Ship Trip Explorer

Sailing time, explorers! Can you help the penguin identify each ship that is coming to the village and find the word that rhymes with the given word?

Well done!

A31. Ship Trip Expert

Welcome, experts! Can you help the penguin identify each ship that is coming to the village and find the word that rhymes with the given word?

You did great!

A32. Syllable Beginner

Welcome to our snow village! The penguin is a hospitable host who takes you to visit the lovely igloos one by one. Choose a word and learn its syllables and the word itself. Enjoy your time!

A33. Syllable Explorer

Time to explore the snow village with the penguin! Choose a word and learn its syllables and the word itself during your wonderful journey. Enjoy your time!

A34. Syllable Expert

Time to have an adventure in the new snow village with the penguin! Choose a word and learn its syllables and the word itself during your wonderful journey. Enjoy it!

A35. Syllable Ship Beginner

Hi beginners, look at the sailing ships passing by! Can you help the penguin identify each ship that is coming to the village and find the word that has a certain number of syllables? Yeah, you got it!

A36. Syllable Ship Explorer

Sailing time, explorers! Can you help the penguin identify each ship that is coming to the village and find the word that has a certain number of syllables?

Cool!

A37. Syllable Ship Expert

Welcome, experts! Can you help the penguin identify each ship that is coming to the village and find the word that has a certain number of syllables?

Wow, incredible!

MATH KINGDOM

A38. Count the Amount

Let's play a counting game with the penguin! Press a number and let's count together!

A39. Fishin' Addition

Penguins love fish! Let's choose two numbers and add them together to see how many fish there are!

A40. Icy Shapes

Wow, what an amazing ice sculpture garden! Perry Penguin found lots of different shapes there. He wants to tell you all about it. Use your Arrow keys to learn together!

A41. Shape Caper Beginner

Look at the shapes unpacked from the penguin's bag! Can you help the penguin count the number of shapes? Use your Arrow keys and Enter to choose your answer.

A42. Shape Caper Explorer

Look at the shapes unpacked from the penguin's bag! Can you help the penguin count the number of shapes? Use your Arrow keys and Enter to choose your answer.

A43. Shape Caper Expert

Hi kids! You're on the way to an adventure! Can you help the penguin count the number of shapes? Use your Arrow keys and Enter to choose your answer.

A44. Time Explorer

Let's learn how to tell time with the penguins! Move the hour hand to different positions on the clock and you will see what the penguin is doing at that time.

A45. Ticktock Time

Use your Arrow keys and Enter to find the time you saw on the clock. Bingo!

A46. Number Sled Beginner

Look! The penguin's sledding all the way home. Help him check which side of the sled has more or less objects and pick your answer. Thank you for your help, beginners! The penguin is home now!

A47. Number Sled Explorer

Look! The penguin's sledding all the way home. Help him check which side of the sled has more or less objects and pick your answer. Thank you for your help, explorers! The penguin is home now!

A48. Number Sled Expert

Look! The penguin's sledding all the way home. Help him check which side of the sled has more or less objects and pick your answer. Thank you for your help, experts! The penguin is home now!

A49. Size Sled

Look, kids! The penguin's sledding all the way home. Help him check which side of the sled has bigger or smaller objects and pick your answer. Thank you for your help, the penguin is home now!

A50. Taller Sled

Look, kids! The penguin's sledding all the way home. Help him check which side of the sled has the taller object and pick your answer. Thank you for your help, the penguin is home now!

A51. Shorter Sled

Look, kids! The penguin's sledding all the way home. Help him check which side of the sled has the shorter object and pick your answer. Thank you for your help, the penguin is home now!

A52. Math Mania Beginner

Ooh, the ice has blocked the Penguin's way home! Can you help the penguin solve the simple addition problem so that the ice will melt and the penguin can cross the sea? Use your mouse or the Arrow keys and Enter to play!

A53. Math Mania Explorer

Ooh, the ice has blocked the Penguin's way home! Can you help the penguin solve the simple addition or subtraction problem so that the ice will melt and the penguin can cross the sea? Use your mouse or the Arrow keys and Enter to play!

A54. Math Mania Expert

Ooh, the ice has blocked the Penguin's way home! Can you help the penguin solve the addition or subtraction problem in the higher level so that the ice will melt and the penguin can cross the sea? Use your mouse or the Arrow keys and Enter to play!

SCIENCE WORLD

A55. Nature Sounds

The sounds of nature are all around us! Use your Arrow keys and Enter to enjoy the scenery and sounds of nature!

A56. Animal Discovery

Animals have lots of special parts. Do you know what they are? Use your mouse or the Arrow keys and Enter to check them out!

A57. Mystery Sound Beginner

Listen to the sound and guess what it is! Use your mouse or the Arrow keys and Enter to play!

A58. Mystery Sound Explorer

Listen to the sound and guess what it is! Use your mouse or the Arrow keys and Enter to play!

A59. Mystery Sound Expert

Listen to the sound and guess what it is! Use your mouse or the Arrow keys and Enter to play!

A60. Animal Detective Beginner

Animals have lots of special parts. Can you name them? Use your mouse or the Arrow keys and Enter to choose your answer.

A61. Animal Detective Explorer

Animals have lots of special parts. Can you name them? Use your mouse or the Arrow keys and Enter to choose your answer.

A62. Animal Detective Expert

Animals have lots of special parts. Can you name them? Use your mouse or the Arrow keys and Enter to choose your answer.

LOGIC LAND

A63. Penguin Parade Beginner

Cool, the penguins are on parade! Who's different? Use your mouse or the Arrow keys and Enter to choose your answer.

A64. Penguin Parade Explorer

Cool, the penguins are on parade! Who's different? Use your mouse or the Arrow keys and Enter to choose your answer.

A65. Penguin Parade Expert

Cool, the penguins are on parade! Who's different? Use your mouse or the Arrow keys and Enter to choose your answer.

A66. Penguin Pose Beginner

Penguins love pictures! Let's take a photo of the penguin and then pick out the picture of the penguin that's posing in the same pose as before.

A67. Penguin Pose Explorer

Penguins love pictures! Let's take a photo of the penguin and then pick out the picture of the penguin that's posing in the same pose as before.

A68. Penguin Pose Expert

Penguins love pictures! Let's take a photo of the penguin and then pick out the picture of the penguin that's the same as before.

A69. Fishing Fun Beginner

Let's go fishing together with the penguin! Catch as many fish as you can that are the same type as the one you saw. Use your mouse or the Arrow keys and Enter to play.

A70. Fishing Fun Explorer

Let's go fishing together with the penguin! Catch as many fish as you can that are the same type as the one you saw. Use your mouse or the Arrow keys and Enter to play.

A71. Fishing Fun Expert

Let's go fishing together with the penguin! Catch as many fish as you can that are the same color as the one you saw. Use your mouse or the Arrow keys and Enter to play.

A72. Color Caper Beginner

Ooh, the penguin lost his key! Use your mouse or the Arrow keys and Enter to help the penguin find the key. Wow, you got it!

A73. Color Caper Explorer

Ooh, the penguin lost his key! Use your mouse or the Arrow keys and Enter to help the penguin find the key that's in the same color as the door. Wow, you got it!

A74. Color Caper Expert

Ooh, the penguin lost his key! Use your mouse or the Arrow keys and Enter to help the penguin find the key that's in the same color as the door. Wow, you got it!

A75. Sea Invader Beginner

Penguins on Patrol! Click on the sea monsters that are the same color as the one you saw to keep them from invading Penguin Village! Use your mouse or the Arrow keys and Enter to play!

A76. Sea Invader Explorer

Penguins on Patrol! Click on the sea monsters that are the same color as the one you saw to keep them from invading Penguin Village! Use your mouse or the Arrow keys and Enter to play!

A77. Sea Invader Expert

Penguins on Patrol! Click on the sea monsters that are the same color as the one you saw to keep them from invading Penguin Village! Use your mouse or the Arrow keys and Enter to play!

A78. Snow Maze Beginner

Let's help Perry penguin roll the snowball through the maze so that he can build a brand new home! Use your mouse or the Arrow keys to play! If you lose your way, you can press Help to review the map and check out where you are.

A79. Snow Maze Explorer

Let's help Perry penguin roll the snowball through the maze so that he can build a brand new home! Use your mouse or the Arrow keys to play! If you lose your way, you can press Help to review the map and check out where you are.

A80. Snow Maze Expert

Let's help Perry penguin roll the snowball through the maze so that he can build a brand new home! Use your mouse or the Arrow keys to play! If you lose your way, you can press Help to review the map and check out where you are.

CARE & MAINTENANCE

- Keep your Brilliant Creations Beginner Laptop[™] clean by wiping it with a slightly damp cloth. Never use solvents or abrasives.
- 2. Keep it out of direct sunlight and away from direct sources of heat.
- 3. Remove the batteries when not using it for an extended period of time.
- 4. Avoid dropping it. Never try to dismantle it.
- 5. Always keep Brilliant Creations Beginner Laptop™ away from water.

WARNING:

- A very small percentage of the public, due to an existing condition, may experience
 epileptic seizures or momentary loss of consciousness when viewing certain types of
 flashing colors or patterns.
- While the Brilliant Creations Beginner Laptop[™] does not contribute to any additional risks, we do recommend that parents supervise their children while they play games. If your child experiences dizziness, altered vision, disorientation, or convulsions, discontinue use immediately and consult your physician.
- Please note that focusing on a screen at close range and handling a keyboard for a prolonged period of time may cause fatigue or discomfort.
- We recommend that children take a 15 minutes break for every hour of play.

TROUBLESHOOTING

- 1. If your Brilliant Creations Beginner Laptop™ stops working or does not turn on:
- Check your batteries. Make sure the batteries are fresh and properly installed.
- If you are still having problems, visit our web site at <u>www.vtechkids.com</u> for troubleshooting tips.
- 2. If when pressing the On/Off button, nothing happens:
- Make sure your unit is plugged in.
- If you are using batteries, check to see that they are aligned correctly or install new batteries.
- 3. If you turn the unit on, but cannot see anything on the screen:

Adjust the contrast switch to adjust the darkness of the screen.

4. If you can't hear any sound:

Adjust the volume switch to adjust the sound level of the speaker.

5. If the screen is frozen and not responding to any input:

Take out the battery or unplug the adaptor and wait for a few minutes, then put them back and turn on the unit again.

TECHNICAL SUPPORT

If you have a problem that cannot be solved by using this manual, we encourage you to visit us online or contact our Consumer Services Department with any problems and/or suggestions that you might have.

A support representative will be happy to assist you. Before requesting support, please be ready to provide or include the information below:

- The name of your product or model number (the model number is typically located on the back or bottom of your product).
- The actual problem you are experiencing.
- The actions you took right before the problem occurred.

Internet: www.vtechkids.com

Phone: 1-800-521-2010 in the U.S. or 1-877-352-8697 in Canada

OTHER INFO

DISCLAIMER AND LIMITATION OF LIABILITY

VTech® Electronics North America, L.L.C. and its suppliers assume no responsibility for any damage or loss resulting from the use of this handbook. **VTech**® Electronics North America, L.L.C. and its suppliers assume no responsibility for any loss or claims by third parties that may arise through the use of this software. **VTech**® Electronics North America, L.L.C. and its suppliers assume no responsibility for any damage or loss caused by deletion of data as a result of malfunction, dead battery, or repairs. Be sure to make backup copies of important data on other media to protect against data loss.

Company: VTech® Electronics North America, L.L.C.

Address: 1155 West Dundee Rd., Suite 130, Arlington Heights, IL 60004 USA

Phone: 1-800-521-2010 in the U.S. or 1-877-352-8697 in Canada

NOTE: This equipment has been tested and found to comply with the limits for a Class B digital device, pursuant to Part 15 of the FCC Rules. These limits are designed to provide reasonable protection against harmful interference in a residential installation. This equipment generates, uses and can radiate radio frequency energy and, if not installed and used in accordance with the instructions, may cause harmful interference to radio communications. However, there is no guarantee that interference will not occur in a particular installation. If this equipment does cause harmful interference to radio or television reception, which can be determined by turning the equipment off and on, the user is encouraged to try to correct the interference by one or more of the following measures:

- Reorient or relocate the receiving antenna.
- Increase the separation between the equipment and receiver.

- Connect the equipment into an outlet on a circuit different from that to which the receiver is connected.
- Consult the dealer or an experienced radio/TV technician for help.

COPYRIGHT NOTICES:

Copyright(c) 2011 **VTech**[®] Electronics North America, L.L.C. All Rights Reserved. **VTech**[®] and the **VTech**[®] logo are registered trademarks of **VTech**[®] Electronics North America, L.L.C. All other trademarks are property of their respective owners.

IMPORTANT NOTE

Creating and developing Electronic Learning products is accompanied by a responsibility that we at **VTech**® take very seriously. We make every effort to ensure the accuracy of the information, which forms the value of our products. However, errors sometimes can occur.

It is important for you to know that we stand behind our products and encourage you to call our Consumer Services Department at 1-800-521-2010 in the U.S. or 1-877-352-8697 in Canada with any problems and/or suggestions that you might have. A services representative will be happy to help you.

Caution: Changes or modifications not expressly approved by the party responsible for compliance could void the user's authority to operate the equipment.

